

# THE ECOSYSTEM OF EVIDENCE

Lessons learned in the pandemic era and future challenges

10h International Conference for EBHC Teachers and Developers 10h Conference of the International Society for EBHC Teoresina 25th - 28th October 2023

#EBHC2023

# Dead on arrival?

An overview of living systematic reviews and their methodological rigor

Melanie M. Golob\*, Andrea Leinberger-Jabari, Brenna Loufek, Jonathan Livingstone-Banks, David Nunan

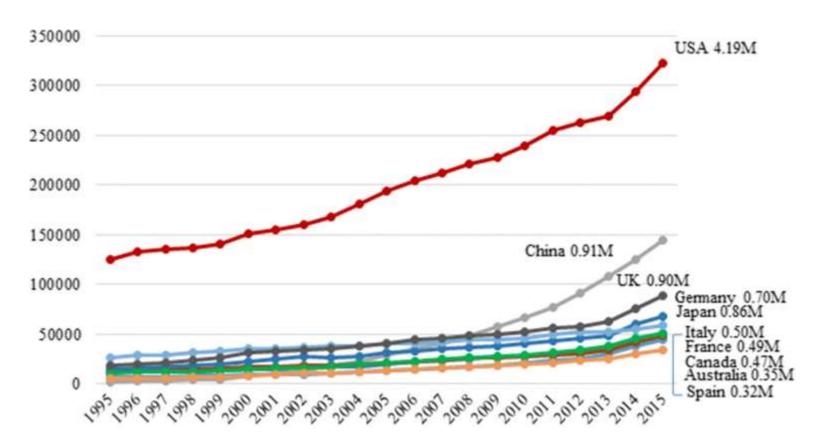
\*presenting author: DPhil candidate in EBHC, University of Oxford

No conflicts of interest to disclose related to this presentation



## Background

Total number of PubMed citations for the top 10 publishing countries, 1995-2015



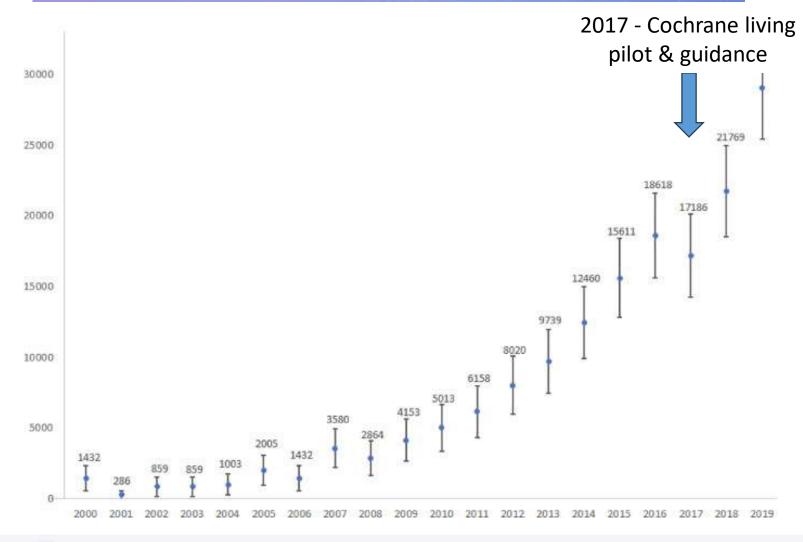
Source: Fontelo, P., Liu, F. A review of recent publication trends from top publishing countries. Syst Rev 7, 147 (2018). https://doi.org/10.1186/s13643-018-0819-1







### Background



Estimated number of SRs indexed per year via PubMed (including 95% CI), 2000–2019

Source: Hoffmann F, Allers K, Rombey T, et al. Nearly 80 systematic reviews were published each day: Observational study on trends in epidemiology and reporting over the years 2000-2019. J Clin Epidemiol. 2021;138:1-11. doi:10.1016/j.jclinepi.2021.05.022







## Background

Guidance for the production and publication of Cochrane living systematic reviews: Cochrane Reviews in living mode

Version December 2019



- 1. Stakeholders
- 2. Search
- 3. Updates
- 4. Surveillance
- 5. Methods
- 6. Ceasing

But is guidance being followed?

And does it matter?







#### Aims

#### Perform an overview of LSRs

Current Cochrane LSR status

Cochrane LSRs compliance with guidance

Non-Cochrane LSRs compliance with guidance Salient LSR features for feasibility



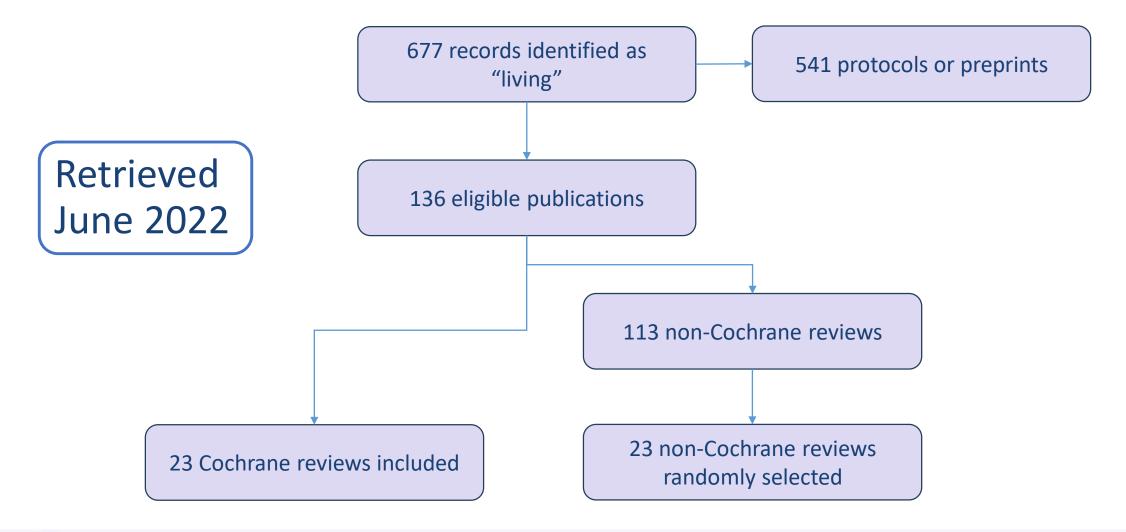
#### Inform future best practice







#### Methods



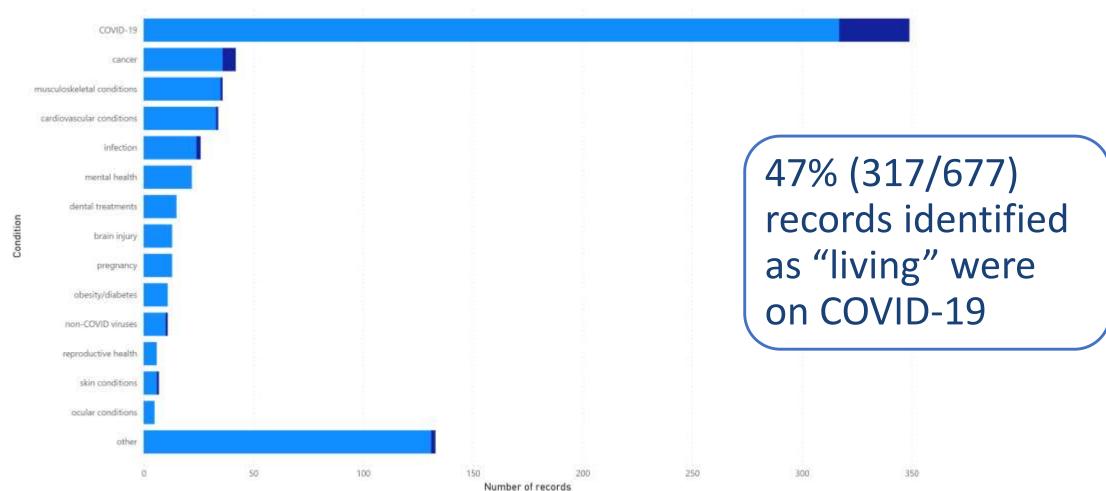






#### Results







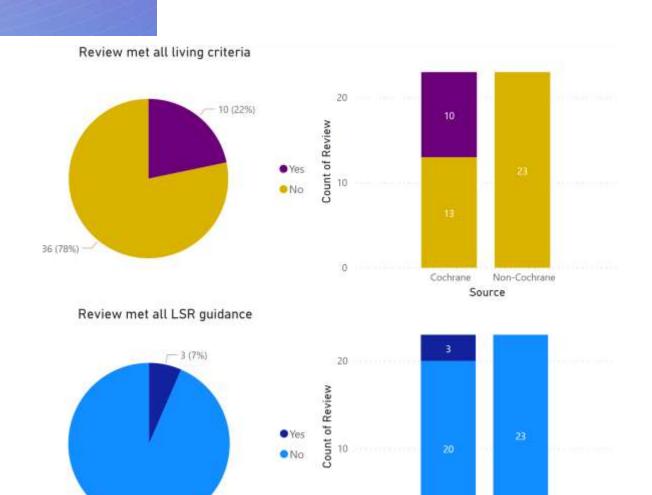




#### Results

- Less than a quarter met all living criteria – all Cochrane
- On average, 50% of the LSR guidance items met
  - Cochrane LSRs met twice as many as non-Cochrane (4 vs 2)
- 7 'zombie' LSRs
  - Published >2 years ago with only 1 living version

era and future challenges







Cochrane

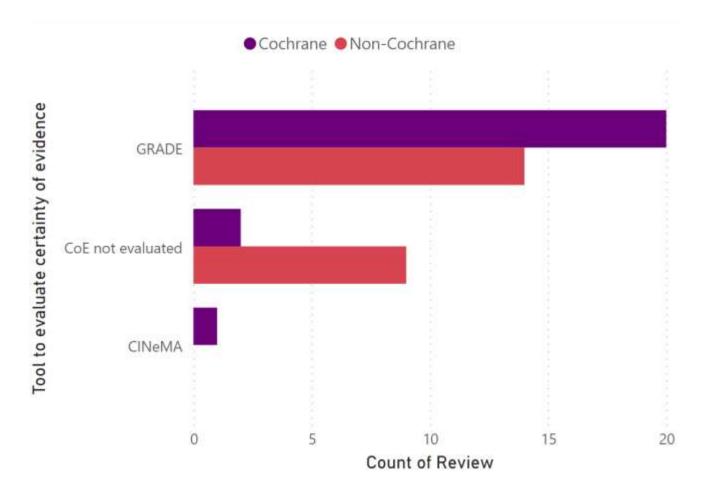
Source



Non-Cochrane

43 (93%) -

#### Results



# Certainty did not change or was not evaluated in a majority of studies

Change in certainty from previous version, Cochrane Non-Cochrane for one or more outcomes

Med. to contract the contract department of the contract of th		
Increased (low to high, etc.)	17%	4%
Decreased (high to low, etc.)	9%	4%
Some increased, some decreased	9%	4%
Did not change	13%	13%
Unclear	9%	4%
n/a	43%	70%

n/a = certainty not evaluated or only 1 version of the review







#### Limits

#### Potentially undercounting LSRs/versions

- Reviews that did not self-identify as living
- Reviews that did not link to most recent version

#### Potentially skewed adherence rates

- Reviews in Cochrane's pilot program that helped inform guidance
- Subjectivity of guidance items
- Subjectivity of living criteria







#### Conclusions

 Lack of consistency and understanding

- Consequences of mislabeling a review as living:
  - Wasted time
  - Wasted resources
  - Extraneous publications







#### Conclusions



'Living' was a buzzword for SRs during the pandemic

#### NEXT – survey living evidence groups to determine:

- Standards
- Facilitators
- Barriers
- Overall satisfaction with living approach







#### Questions?

#### Thank you for participating in this session

Melanie Golob melanie.golob@kellogg.ox.ac.uk

@melaniegolob

(on X, the platform formerly known as Twitter)







era and future challenges